



Process to pay online via Fundación UCR

Important: If you need the invoices to be in the name of your institution contact cimpa@ucr.ac.cr as soon as possible.

Otherwise you can follow this guide:

1. Go to the website https://cimpa.fundacionucr.ac.cr/login.php

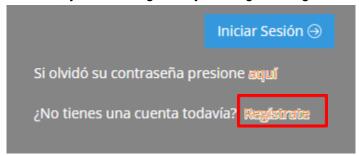


- 2. If you already have an account enter your email and password and click on "Iniciar Sesión"
- 3. After you have logged in you can change the language to English with the button "Inglés":

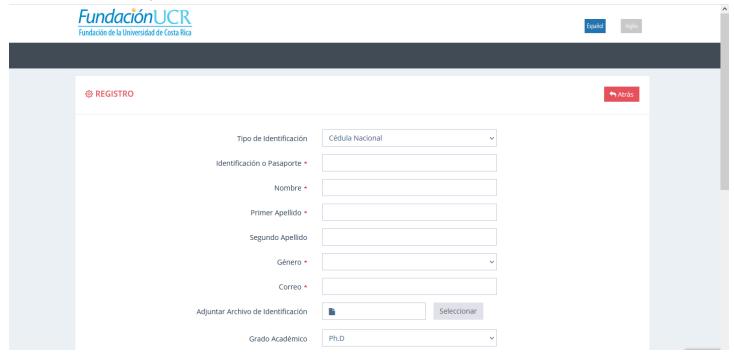




4. If you do not have an account, you must register by clicking on "Registrarte":



5. This will display a form to create an account:



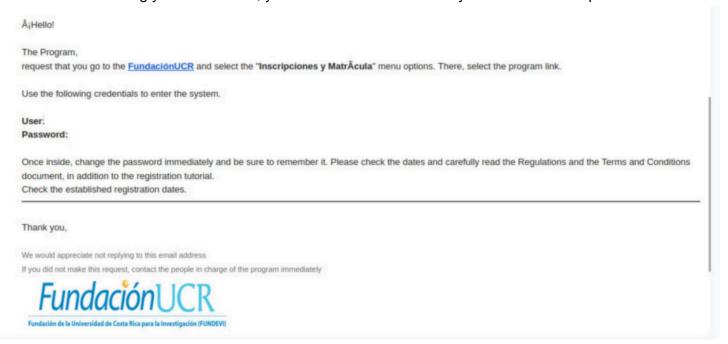
6. You can change the language to English with the button "Inglés":



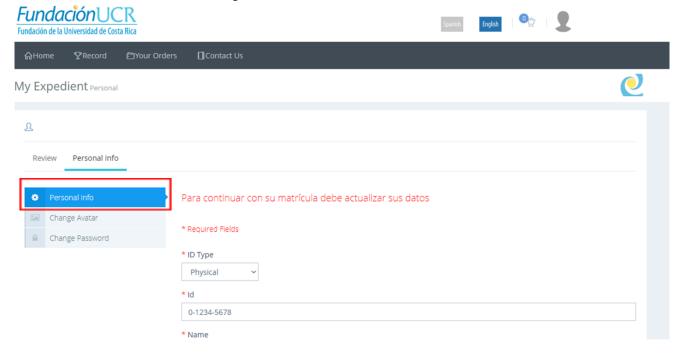


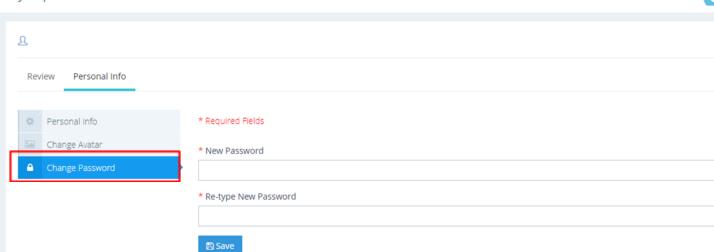


7. After submitting your information, you will receive an email with your username and password:

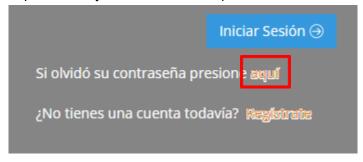


8. When you enter for the first time you will have to update your information in the tab "Record", selecting "Personal Info" and then "Change Password":





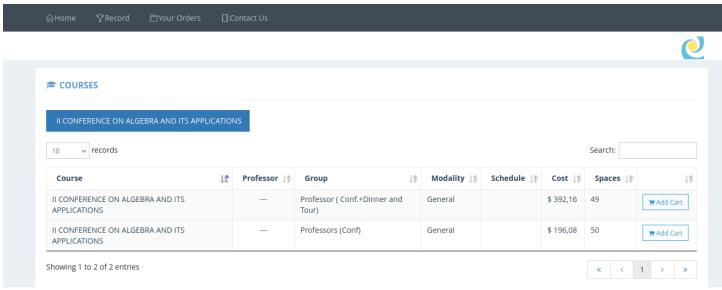
9. In case you forget your password, you can click on "aquí":



10. Then you must type your email and click on "Enviar":



11. Once you have successfully signed in you will see main page:

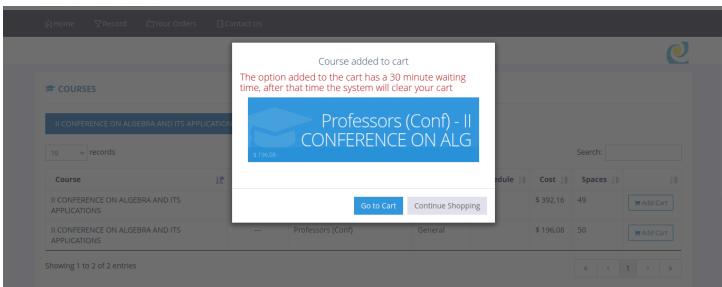


12. You can edit your account information by clicking on "Record":

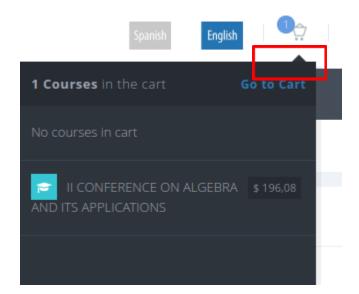


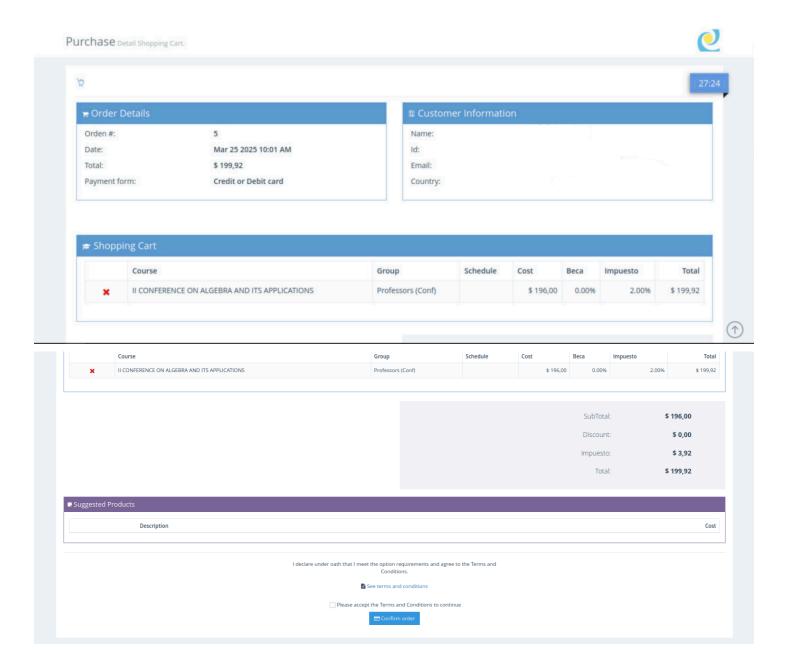
13. To make the payment select the type of participation you are going to pay by clicking "Add Cart". You have 30 minutes to complete the purchase after adding an item to the cart:



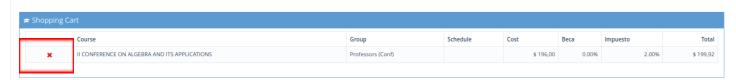


14. You can see the items in your cart by hovering the cart icon and clicking on "Go to Cart":





15. You can delete items form your cart by clicking the "x" icon:

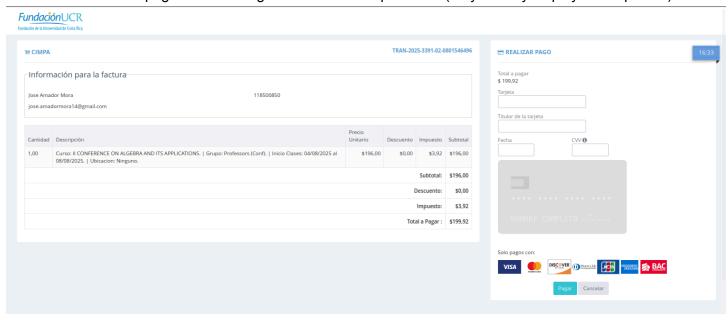


16. To proceed with the purchase, accept the Terms and Conditions and click on the "Confirm order" button:

I declare under oath that I meet the option requirements and agree to the Terms and Conditions.



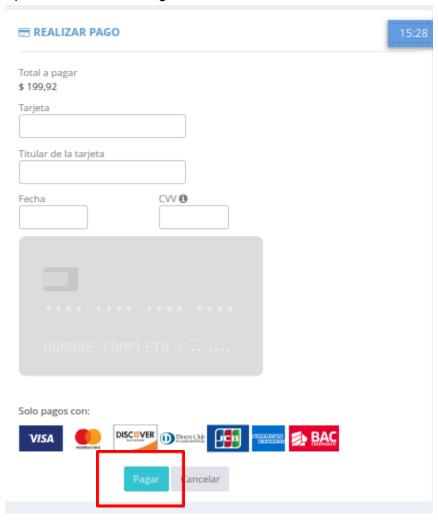
17. You will see a page summarizing the details of the purchase (may be only displayed in Spanish):



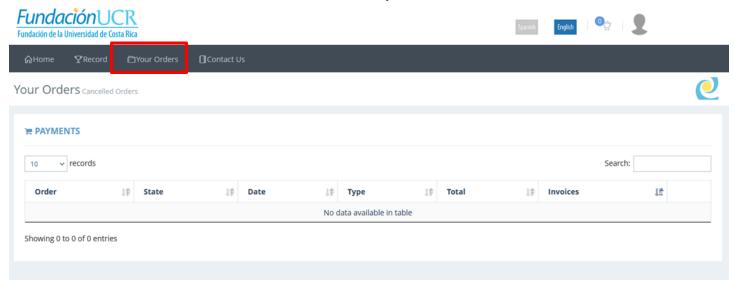
18. In the section on the right, you must enter your card information:

Card number:	Tarjeta	
Cardholder:	Titular de la tarjeta	
Due date:	Fecha de vencimiento	
CVV:	CW 1	

19. To complete the purchase, click on "Pagar":



- 20. A payment confirmation message will be sent to your email after the purchase. The message will arrive in a few minutes or a maximum of 3 hours, approximately. Please Forward the confirmation message to this address: facturas.cimpa@ucr.ac.cr.
- 21. You can click on "Your Orders" to check the orders you have made:



22. If you encounter an error during the process or you have any questions, contact cimpa@ucr.ac.cr.